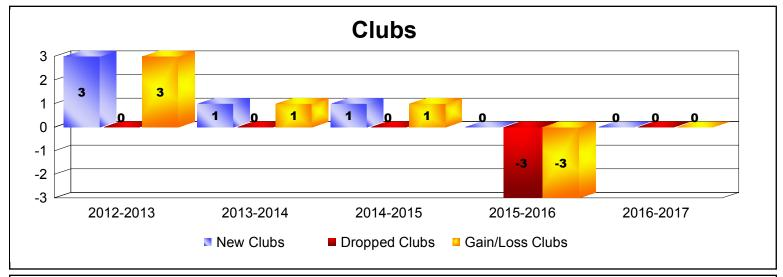
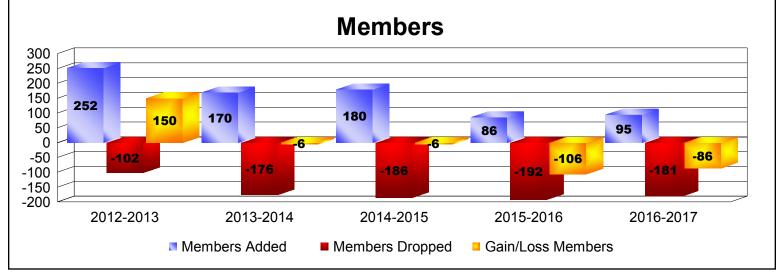
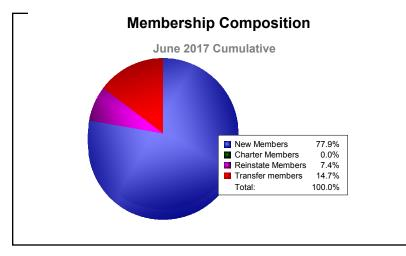
District 43 E

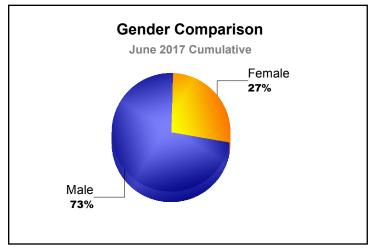
As of June 2017 Cumulative

Year	New Clubs	Dropped Clubs	Gain/ Loss Clubs	New Members	Charter Members	Reinstate Members	Transfer Members	Total Member Added	Total Members Dropped	Gain/ Loss Members
2012-2013	3	0	3	161	86	2	3	252	-102	150
2013-2014	1	0	1	133	33	2	2	170	-176	-6
2014-2015	1	0	1	131	34	10	5	180	-186	-6
2015-2016	0	-3	-3	70	7	2	7	86	-192	-106
2016-2017	0	0	0	74	0	7	14	95	-181	-86
Average	1	-1	0	114	32	5	6	157	-167	-11









MBR0065 Page 1 of 1 7/21/2017 12:52:59PM